700 LEED PLATINUM CERTIFIED





700 SIX NEIGHBORHOOD






700 SIX LOBBY VIEW #1






700 SIX LOBBY VIEW #2





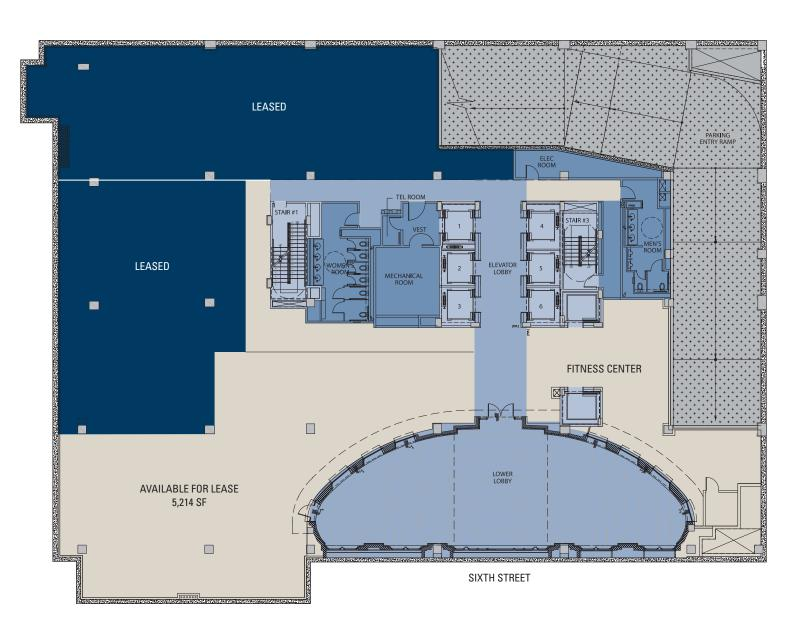
700 SIX ROOFTOP VIEW





700 SIX CONCOURSE

5,214 SQUARE FEET AVAILABLE



BUILDING SIZE

- Building height: 12 stories
- Total rentable area: 300,487 SF (6,677 SF on ground floor for retail or office and 10,571 SF of concourse level space)
- Typical floor: 26,100 SF

BUILDING FEATURES

- Virtually free standing building with upper-floor windows on all four sides
- Classic architectural design by HOK
- Voice/data-fiber optics and T1
- Floor load 80 lbs. live load, 25 lbs. dead load typical floors
- Electric power 2.5 watts per square foot for lighting;
 6.0 watts per square foot for power receptacles
- HVAC variable air volume system
- 1 space per 1,700 SF in 3-level secure parking garage
- Finished ceiling height of 8'6" on all office floors
- Column spacing -30' x 30'
- 6 high-speed, traction passenger elevators serving office floors
- · 2 high-speed garage shuttle elevators
- State-of-the-art security system
- Reinforced concrete base building construction

FINISHES

- Glass curtain wall facade, with limestone base, stone-clad towers and metal spandrel panels
- Main lobby with marble floor, glass bridges, and metal walls; drywall ceiling and incandescent downlighting

KEY AMENITIES

- LEED Platinum certified
- In-building wireless system
- Full-service concierge
- · Client-only fitness facility
- · Green roof
- Rooftop terrace with Capitol Dome views
- Gallery Place retail and dining
- One block from Gallery Place Metro Station (Red, Green and Yellow lines)
- Award-winning Akridge property management services